DDS Wool Felt Project This can be used for both wool felt and raw edge applique

you will find links for supplies under this video > https://youtu.be/8MGLjljM7lk




Items that you will need.


Sharp scissors. Emroidery or 24 Chenille needle. A variety of DMC embrodiery floss or Perle 8. Glue pen or acid free glue stick (as shown in first video) Freezer paper (printer paper can be used) lead pencil Iron & Ironing Pad Light box * optional general sewing supplies - ruler, rotary cutter, pins etc.

Fabrics: Scraps are excellent for this project. there is no set colour pallet.

You will need a base fabric for your projects. ** See individual patterns for layout size.


Spring themed - Choose bright spring like colours, patels also work well. Autumn/Fall Theme-choose a autumn colour pallet earth tones etc. Halloween Jac'o'latern - sades of orange will work for this, you will also need either a dark brown or balck for the face.





pg. 3 © Darvanalee Designs Studio 2022

Autumn/Fall Mini Cushion



Autumn Layout plan 7" × 7" 17.8cm × 17.8cm


Autumn Fall





Please Note- The outside square is for a guide only.

- **Leaves vein is backstitched using two strands -Colour of your choice.
- **Stem stitch with stem stitch, using two DMC floss stands in your choice colour.
- **Leaves and Pumpkin- Back stitch approx 1/16th from the raw edge; alternatively, you can whip or blanket-stitch them.
- ** Stem of pumpkin
- ** Lettering Chain Stitch or Backstitch, using 4 strands of floss.



1 inch


2.54cm

Halloween Mini Cushion

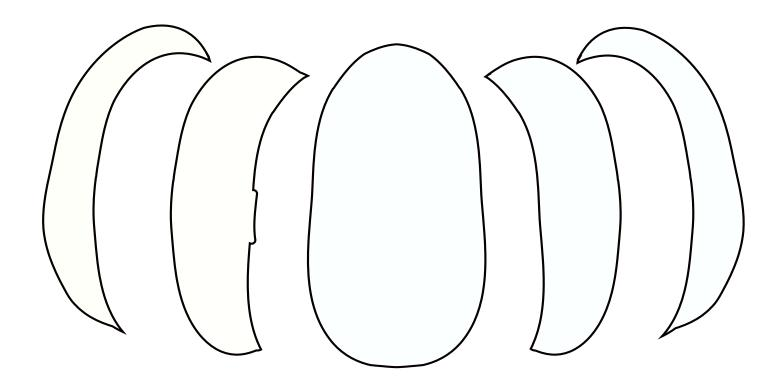


Halloween Layout plan 6.5" x 6.5" 16.5cm x 16.5cm





HALLOWEEN



Please Note- The outside square is for a guide only. Trace Around shapes on the outside of the line. Using two strands of DMC floss. Stitch the following.

- ** Face Whip or Backstitch
- ** Pumpkin Whip or Backstitch.
- ** Stem of pumpkin Satin Stitchor outline with tiny chain-stitch.
- ** Lettering Chain Stitch or Backstitch, using 4 strands of floss.

OCT 31

1 inch

2.54cm